


Shapes and colours: Trace the rectangles and colour them each a different colour.

## **Tracing Vertical Lines**

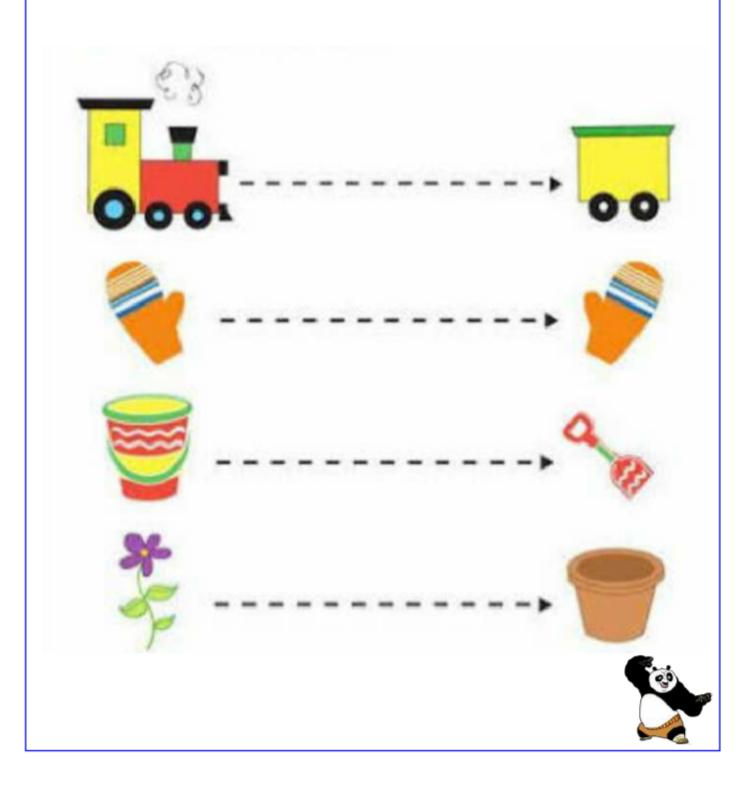
Practice drawing vertical lines by tracing on the dotted lines on the picture from top to bottom.



١

## **Tracing Horizontal Lines**

Practice drawing horizontal lines by tracing on the dotted lines to match the things that go together.



## **Tracing Diagonal Lines**

Trace the diagonal lines in the picture. Then colour the picture.






\*\*\*\*\*\*\*\*\*\*\*\*\*\*\*\*\* \* ※

Let you child use a Q tip(ear bud) to complete the rainbow as shown in the picture below.



Rainbow Q-tip Art



\*

\*\*\*\*\*\*\*\*\*\*\*\*\*\*\*\*\*

